Chicago April 28, 2006

To the Honorable, the Chief Justice and Justices of the Supreme Court of Illinois

The annual report of the Attorney Registration and Disciplinary Commission for 2005 is submitted to the Court, to the members of the Bar of Illinois, and to the public in accordance with Supreme Court Rule 751.

The report is a statement of activities of the Commission for calendar year 2005 and an accounting and audit of the monies received and expended during the twelve-month period, which ended December 31, 2005.

Respectfully submitted,

Benedict Schwarz II, Chairman Donn F. Bailey, Ph.D. Patricia Campbell Bobb John R. Carroll R. Michael Henderson John Paul Kujawski Brian McFadden, Commissioners

Mary Robinson, Administrator

#### I. Registration Report

The Master Roll of attorneys registered to practice law in Illinois for the year 2005 contained the names of 80,041 attorneys as of October 31, 2005. After that date, the Commission began the 2006 registration process, so that the total reported as of October 31, 2005, does not include a record 2,187 attorneys who first took their oath of office in November or December 2005. The 2005 registration total shows a 2.5% increase over 2004, returning to a rate of growth not seen since 1998 (see Chart 17 at p. 16).

Chart A shows the demographics for the lawyer population in 2005 and Chart B shows the breakdown by the registration categories set forth in Rule 756.

Chart A: Age, Gender and Years in Practice for Attorneys Registered in 2005

Gender	
Female	
Male	67%
Years in Practice	
Less than 10 years	
10 years or more	71%
Age	
21-29 years old	
30-49 years old	57%
50-74 years old	
75 or older	

Chart B: Registration Categories for 2005

<u>Category</u>	Number of <u>Attorneys</u>
Admitted between January 1, 2004 and October 31, 2005	2,973
Admitted between January 1, 2002 and December 31, 2003	
Admitted before January 1, 2002	59,610
Serving active military duty	
Serving as judge or judicial clerk	
Birthday before December 31, 1929	2,011
Foreign legal consultant Inactive status	7
Inactive status	
Total attorneys currently registered	80,041
Removed from the Master Roll (Arrears, Deceased, Retired and Disciplined Attorneys)	(1,198)

Charts C and D show the distribution by judicial circuit and by county of the 61,130 registered attorneys who report a principal business address in Illinois. Another 18,911 attorneys report a business address outside Illinois, but register as either active and able to practice in Illinois or inactive. Those 18,911 attorneys are not included in Charts C and D. Cook County, with over 70% of the lawyers with an Illinois business address, increased a modest 1.7%, as compared to counties such as McLean with a 12% increase, Champaign which grew by 6.9%, Will and DuPage counties with a 6.4% increase, and Kane and McHenry counties each experiencing 5.6% growth.

#### 2001 2002 200 2004 2005 2001 2002 2003 2004 2005 First District Cook County ..... 40,623 41,229 41,796 42,510 40,124 Fourth District 5th Circuit ..... 269 273 267 263 262 6<sup>th</sup> Circuit ..... 847 851 833 854 866 Second District 7<sup>th</sup> Circuit ..... 15<sup>th</sup> Circuit ..... 208 206 206 207 212 1,229 1,222 1,218 1,214 1,252 16<sup>th</sup> Circuit ..... 8th Circuit ..... 1,167 1,207 1,228 1,268 1,334 203 202 197 198 200 17th Circuit ..... 717 726 737 750 768 11th Circuit ..... 570 581 <u>593</u> 591 <u>643</u> 18th Circuit ..... 3,859 3,983 3,645 3,793 4,086 19th Circuit ..... 3,118 3,129 3,108 3,120 3,223 3,160 3,198 3,272 3,365 3,520 Total 8,897 9,302 9,573 9,130 9,920 Total Fifth District 419 433 449 Third District 422 453 1<sup>st</sup> Circuit..... 2<sup>nd</sup> Circuit..... 9th Circuit ..... 205 206 210 210 205 295 295 297 295 305 10<sup>th</sup> Circuit ..... 3<sup>rd</sup> Circuit ..... 916 840 850 861 880 569 586 636 684 714 12th Circuit ..... 709 740 808 860 4th Circuit ..... 258 258 254 679 265 253 13th Circuit ..... 327 20<sup>th</sup> Circuit ..... 323 323 327 324 740 745 756 763 776 14th Circuit ..... 509 495 503 511 512 21st Circuit ..... 2,288 2,380 2,445 Total 2,306 2,501 <u>155</u> 162 162 161 160 2,709 2,763 2,792 2,893 2,976 **Grand Total** 57,951 58,811 57,136 59,827 61,130 Total

### Chart C: Registration by Judicial Districts: 2001-2005

<u>Principal</u> Office		<u>nber</u> orneys 2005	<u>Principal</u> Office		<u>nber</u> orneys 2005	<u>Principal</u> Office	<u>Num</u> <u>of Atto</u> <u>2004</u>	
Adams			Hardin			Morgan		
Alexander			Henderson			Moultrie		
Bond			Henry		50	Ogle		
Boone			Iroquois			Peoria		
Brown			Jackson			Perry		
Bureau			Jasper			Piatt		
Calhoun			Jefferson			Pike		
Carroll			Jersey			Pope		4
Cass			Jo Daviess			Pulaski		
Champaign			Johnson			Putnam		
Christian	41	39	Kane	1,035	1,093	Randolph		29
Clark			Kankakee			Richland		
Clay			Kendall	66		Rock Island		
Clinton		27	Knox		69	Saline		
Coles		96	Lake	2,845	2,976	Sangamon	1,096	1,134
Cook	41,796	42,510	LaSalle		211	Schuyler		
Crawford			Lawrence			Scott	6	6
Cumberland		10	Lee			Shelby		20
DeKalb			Livingston			St. Clair		
DeWitt		21	Logan			Stark		8
Douglas			Macon			Stephenson		
Du Page			Macoupin			Tazewell		
Edgar			Madison			Union		
Edwards			Marion			Vermilion		
Effingham			Marshall			Wabash		
Fayette			Mason			Warren		
Ford			Massac			Washington		
Franklin			McDonough			Wayne		
Fulton			McHenry			White		
Gallatin			McLean			Whiteside		
Greene			Menard	12		Will		
Grundy			Mercer			Williamson		
Hamilton			Monroe			Winnebago		
			Montgomery			Woodford		

# Chart D: Registered Attorneys by County for 2004-2005

# II. Report on Disciplinary Matters and Non-Disciplinary Action Affecting Attorney Status

### A. Investigations

During 2005, the Commission docketed 6,082 investigations, essentially no change from 2004. Those 6,082 investigations involved charges against 4,163 different attorneys, representing about 5% of all registered attorneys. About 22% of these 4,163 attorneys were the subject of more than one investigation docketed in 2005, as shown in Chart 1.

Charts 2 and 3 report the classification of investigations docketed in 2005, based on an

### Chart 1: Investigations Docketed in 2005

Number of Investigations	Number of Attorneys
2 3 4	
Gender	Years in Practice
Female20% Male80%	Less than 10 years 20% 10 years or more 80%

initial assessment of the nature of the misconduct alleged, if any, and the type of legal context in which the facts apparently arose. Chart 2 reflects that the most frequent areas of a grievance are neglect of the client's cause, failure to communicate with the client, fraudulent or deceptive activity and excessive fees.

Consistent with prior years, the top areas of practice most likely to lead to a grievance of attorney misconduct are criminal law, domestic relations, tort, and real estate, as shown in Chart 3.

# Chart 2: Classification of Charges Docketed in 2005 by Violation Alleged

Г

Type of Misconduct	Number*	Type of Misconduct	Number*
Neglect		Failing to preserve client confidences or secret	s47
Failing to communicate with client, including fail		Prosecutorial misconduct	47
communicate the basis of a fee Fraudulent or deceptive activity, including lying to	,	Threatening criminal prosecution or disciplina proceedings to gain advantage in a civil mat	
knowing use of false evidence or making a misrepresentation to a tribunal or non-client		Practicing after failing to register	
Excessive or improper fees, including failing to re	fund	Failing to supervise subordinates	
unearned fees		Aiding a nonlawyer in the unauthorized practic	ce of law25
Filing frivolous or non-meritorious claims or please	dings 511	Improper division of legal fees with another la	wyer15
Improper management of client or third party func- including commingling, conversion, failing to promptly pay litigation costs or client creditors		Incapacity due to chemical addiction or mental condition	
conduct prejudicial to the administration of justic		Improper division of legal fees/partnership wit nonlawyer	
including conduct which is the subject of a con finding or court sanction	tempt	Failing to report misconduct of another lawyer False statements in a bar admission or disciplin	
Conflict of Interest:		Bad faith avoidance of a student loan	•
Rule 1.7: concurrent conflicts Rule 1.9: successive conflicts Rule 1.8(a)-(e); (i): self-dealing conflicts Rule 1.8(f)-(h): improper agreement to limit liability/ disciplinary action Rule 1.10: imputed disqualification Rule 1.11: successive government and private employ	42 24 /avoid 	Sexual harassment/abuse or violation of law prohibiting discrimination Assisting a judge in conduct that violates the ju Failing to maintain an appropriate attorney-clic with disabled client	udicial code6 ent relationship
Failing to properly withdraw from representation, including failing to return client files or docum		Failing to comply with Rule 764	
Improper trial conduct, including using means to		Improper <i>ex parte</i> communication with judge.	5
embarrass, delay or burden another or suppress evidence where there is a duty to reveal		Improper employment where lawyer may becc	ome a witness4
Criminal activity, including criminal convictions,		Improper extrajudicial statement	3
counseling illegal conduct or public corruption	195	Failing to pay tax obligation in bad faith	
Not abiding by a client's decision concerning the representation or taking unauthorized action on		Use of public office to obtain advantage in leg matter for client	
client's behalf		Failing to pay child support	2
Failing to provide competent representation		False statements about judge, jud. candidate or	public official1
Practicing in a jurisdiction where not authorized		No misconduct alleged	
Improper commercial speech, including inappropri- written or oral solicitation		*Totals exceed the number of charges dockete many charges more than one type of miscor	
Improper communications with a party known to represented by counsel or unrepresented party.			

# Chart 3: Classification of Charges Docketed in 2005 by Area of Law

Area of Law	Number*
Criminal/Quasi-Criminal	
Domestic Relations	
Tort (Personal Injury/Property Damage)	768
Real Estate/Landlord-Tenant	
Probate	
Labor Relations/Workers' Comp	
Bankruptcy	
Contract	
Debt Collection	
Immigration	147
Civil Rights	
Criminal Conduct/Conviction	
Corporate Matters	
Local Government Problems	
Tax	
Patent and Trademark	16
Social Security	
Adoption	
Mental Health	
Other	41
Undeterminable	
*Totals exceed the number of charges docketed in many charges more than one area of law is invo	

If an investigation fails to reveal sufficiently serious, provable misconduct, the Administrator will close the investigation. If an investigation produces evidence of serious misconduct, the case is referred to the Inquiry Board, unless the matter is filed directly with the Supreme Court under Rules 761, 762(a), or 763. The Inquiry Board operates in panels of three, composed of two attorneys and one nonlawyer, all appointed by the Commission. An Inquiry Board panel has authority to vote a formal complaint if it finds sufficient evidence to support a charge, to close an investigation if it does not so find, or to place an attorney on supervision under the direction of the panel pursuant to Commission Rule 108. The Administrator cannot pursue formal charges without authorization by an Inquiry Board panel.

About 6% of investigations concluded in 2005 resulted in the filing of formal charges. Charts 4 and 5 show the number of investigations docketed and terminated during 2005, and the type of actions, which terminated the investigations.

Year	Pending January 1 <sup>st</sup>	Docketed During Year	Concluded During Year	Pending December 31 <sup>st</sup>
2001	2,047	5,811	5,778	2,080
2002	2,080	6,182	6,183	2,079
2003	2,079	6,325	6,215	2,189
2004	2,189	6,070	6,315	1,944
2005	1,944	6,082	6,185	1,841

Chart 4: Investigations Docketed: 2001-2005

# Chart 5: Investigations Concluded in 2005

Concluded by Administrator:
Closed after initial review1,460 (No misconduct alleged)
Closed after investigation4,239
Filed at Supreme Court pursuant to Supreme Court Rules 761, 762(a) and 763
Concluded by Inquiry:
Closed after panel review 102
Complaint or impairment petition voted 317
Closed upon completion of conditions of Rule 108 supervision <u>10</u>
<b>Total</b> 6,185

#### **B.** Hearing Matters

Once an Inquiry Board panel authorizes the filing of charges, a formal complaint setting forth all allegations of misconduct pending against the attorney is filed, and the matter proceeds before the Hearing Board. The Hearing Board functions much like a trial court in a civil case and is comprised of three panel members, two lawyers and one nonlawyer, appointed by the Commission. Upon filing and service of the complaint, the case becomes public. In addition to complaints alleging misconduct filed pursuant to Supreme Court Rule 753, and complaints alleging conviction of a criminal offense under Rule 761, the Hearing Board also entertains petitions for reinstatement pursuant to Rule 767, petitions for transfer to inactive status because of impairment pursuant to Rule 758, and petitions for restoration to active status pursuant to Rule 759.

Chart 6 shows the activity before the Hearing Board in 2005. There were 144 cases added to the Hearing Board's docket in 2005. Of those, 128 were initiated by the filing of a new disciplinary complaint.

Chart 6: Matters Before the Hearing Board in 2005

ases Pending on January 1, 2005	16
ew Cases Filed in 2005:	
Disciplinary Complaints Filed: *	
➢ Rules 753, 761(d)	. 128
Reinstatement Petitions Filed:	
➢ Rule 767	8
Disciplinary proceedings resumed after Supreme Court lifted stay	3
Petition for Restoration to Active Status Filed:	
➢ Rule 759	2
Petition for Transfer to Disability Inactive Status Filed:	
Rule 758	1
Remanded after Supreme Court denied Rule 762 Petition	1
Remanded by Review Board for hearing on count dismissed by summary judgment	1
otal New Cases	
ases Concluded During 2005	
ases Pending December 31, 2005	

\* The number of cases filed at Hearing is significantly lower than the number of matters voted by Inquiry because multiple investigations against a particular attorney in which an Inquiry Board has voted a complaint are consolidated into a single complaint for purposes of filings at Hearing.

Chart 7 shows the years in practice of the 128 lawyers who were the subject of a formal complaint in 2005.

Charts 8 and 9 show the types of misconduct alleged in the 128 disciplinary complaints filed during 2005 and the areas of practice in which the alleged misconduct arose. In large part, the categories most frequently seen in formal complaints track

Chart 7 shows the years in practice of Chart 7: Disciplinary Complaints Filed in 2005

Number of Complaints Filed in 2005128					
	Number of Complaints				
Less than 5 years					
Between 5 and 10 ye	ears17				
10 or more years	107				

the categories most frequently seen in the initial charges, as reported in Charts 2 and 3. The number of formal cases alleging fraudulent or deceptive activity, impeding the disciplinary process (failure to cooperate/false statements in a disciplinary matter), as well as criminal conduct by the lawyer remains high.

Chart 8:	Types of M	isconduct Alleged ir	<i>Complaints</i>	Filed Before	Hearing I	Board in 2005
	JI J	0	1		0	

Type of Misconduct	Number of Cases*	% of Cases Filed*	Type of Misconduct	Number of Cases*	% of Cases Filed*
Fraudulent or deceptive activity			Improper withdrawal from empl		
Failure to communicate with client			without court approval or avo	0	
Neglect/lack of diligence		35%	prejudice to client		
In many cases where neglect was			Pursuing/filing frivolous or		
charged, the neglect was accompa	unied by		non-meritorious claims or pl		5%
at least one of the following:			Not abiding by client's decision		
Misrepresentation to client			unauthorized action on clien	t's behalf7	5%
Failure to return unearned fees		300/	Misrepresentation to third perso	ns6	5%
Improper handling of trust funds			Failure to register	6	5%
Criminal conduct by the lawyer			Failure to report criminal convic	ction4	
Conflict of interest Rule 1.7: concurrent conflicts		24%	Improper lawyer advertising/sol	icitation3	
Rule 1.8(a): improper business	10		Failure to comply with Rule 764	43	
transaction with client	5		Induce/assist another to violate	rules3	
Rule 1.9: successive conflicts	4		Failure to supervise employees .		
Rule 1.8(d): improper financial assistance to client	3		Aiding in the unauthorized pract		
Rule 1.8(g): improper settlement			Improper division of fees with n	on-lawyer2	
of client's claim against lawyer	2		Failure to maintain client confid	lences2	
Rule 1.8(i): improper acquisition			Threatening criminal or disciplin	nary charges	
of property interest			to gain an advantage in a civ		
False statement or failure to respond		170/	Improper communication with a		
in bar admission or disciplinary ma	atter 22	1/%	lawyer knows to be represen		
Falsifying evidence or making false statements to tribunal	15	1.20/	Assist client in criminal/fraudule		
			Failure to maintain records		
Practice in jurisdiction not authorize			as required under Rule 769		1%
Excessive or unauthorized fees			Improper gift/loan to judge/cour		
Failure to provide competent		001	False statement about judge		
representation		9%	i also statement about judge	1	1 /0

\*Totals exceed 128 cases and 100% because most complaints allege more than one type of misconduct.

Area of Law	Number of Cases	% of Cases Filed*	Area of Law	Number of Cases	% of Cases Filed*
Impeding Disciplinary Process		23%	Personal Misconduct	9	
Criminal Conduct by Lawyer		20%	Workers' Comp/Labor Relations	8	6%
Tort		19%	Civil Rights	6	5%
Real Estate		19%	Debt Collection	6	5%
Domestic Relations		15%	Immigration		3%
Probate		14%	Corporate Matters		
Contract		12%	Tax		
Bankruptcy		9%	Patent and Trademark		
Criminal			Local Gov't		
			Social Security		

Chart 9: Area of Law Involved in Complaints Filed Before Hearing Board in 2005

Chart 10 shows the type of action by which the Hearing Board concluded 134 cases during 2005.

# Chart 10: Actions Taken by Hearing Board in Matters Terminated in 2005

А.	Disciplinary Cases: Rules 753 & 761(d)
	Recommendation of discipline50
	Case closed by filing of petition for
	disbarment on consent10
	Case closed by filing of petition for other
	discipline on consent
	Recommendation of dismissal after hearing3
	Complaint dismissed before hearing5
	Case closed by administration of a
	reprimand to respondent1
	Case closed by motion to consolidate granted 1
	Case closed by death of respondent1
	Complaint dismissed without prejudice 1
	Total Disciplinary Cases128
B.	<b>Reinstatement Petitions: Rule 767</b>
	Dismissed on Administrator's motion1
	Petition granted1
	Petition withdrawn1
	Closed by respondent's death1
C.	Restoration Cases: Rule 759
	Recommendation of restoration
	with conditions <u>2</u>
Tot	al Matters Terminated134

# C. Matters Filed Before the Review Board

Once the Hearing Board files its report in a case, either party may file exceptions before the Review Board, which serves as an appellate tribunal. Chart 11 shows activity at the Review Board during 2005.

# Chart 11: Trend of Matters in the Review Board in 2005

Cases pending on January 1, 2005
Cases filed during 2005:
Exceptions filed by Respondent17
Exceptions filed by Administrator10
Exceptions filed by both1
<b>Total</b>
Cases decided in 2005:
Hearing Board reversed on findings
and/or sanction21
Hearing Board affirmed13
Notice of exceptions withdrawn5
Recommend remand to Hearing Board3
Notice of exceptions stricken
Case closed by filing of petition for
disbarment on consent
Transferred to disability inactive status <u>1</u>
<b>Total</b>
<b>Cases pending December 31, 2005</b> 19

#### D. Supreme Court – Disciplinary Cases

The Supreme Court has sole authority to sanction attorneys for misconduct, except for a Board reprimand, which can be imposed in a disciplinary case without order of the Court by either the Hearing or Review Board. In 2005, the Hearing Board administered one reprimand (*see* Chart 10). Other than Board reprimands, the Hearing and Review Board reports are recommendations to the Supreme Court. During 2005, the Court entered a record number of 167 sanctions against 165 attorneys, the most sanctions entered by the Court in one year. Chart 12 reflects the nature of the orders entered.

# Chart 12: Disciplinary Sanctions Ordered by the Supreme Court in 2005

Disbarment		32
Suspension		
Censure		
Reprimand		5
		167
*In addition to the 85	suspensions, the Court	also ordered
12 interim suspensions	s, as reported in Charts	14F and 14J.

Chart 13 provides demographic information on the 165 lawyers disciplined by the Court and the one lawyer reprimanded by the Hearing Board in 2005.

Chart 13: County of Practice

County	Number Disciplined	County	Number Disciplined
Cook		DeKalb	1
Out-of-Stat	te31	Franklin	1
DuPage	15	Jefferson	1
Lake	10	Kane	1
Sangamon	3	Kankakee	1
Champaigr	12	LaSalle	1
Madison	2	McHenry	1
Stephensor	12	McLean	1
Rock Islan	d2	Morgan	1
Will	2	Peoria	1
Winnebago	2	Pike	1

In 2005, the Court accepted two lawyer disciplinary cases for briefing and oral argument. The two matters are as follows:

In re Peter Deforest Winthrop, S.Ct. No. 101316, Comm. No. 02 CH 27. Mr. Winthrop, who was licensed in 1990, was charged in a twocount complaint with misconduct arising out of his representation of an elderly woman for whom he drafted a will and a power of attorney appointing Farouq Nobani as the woman's attorney in fact to handle her financial affairs. Winthrop was introduced to the woman by Nobani, who was a neighbor of the woman and an acquaintance and former client of the respondent. The Administrator's complaint alleged that the respondent's conduct, which allowed Nobani to gain control over the client's financial assets and to misappropriate a large sum for his own purposes, constituted a breach of fiduciary duty and a conflict of interest and involved dishonesty. The Hearing Board concluded that there was insufficient evidence to establish that respondent had knowledge of, or was compliant with, Nobani's misconduct, and it recommended dismissal of the charges.

The Review Board reversed some of the findings of the Hearing Board, concluding that respondent had engaged in some of the misconduct alleged in the complaint, and recommended that he be suspended for two years. Both parties filed petitions for leave to file exceptions, with the Administrator arguing for a more severe sanction and the respondent arguing that the Review Board had improperly reversed the Hearing Board's findings, or, alternatively, that the sanction recommended by the Review Board was too harsh.

On March 23, 2006, the Court issued its opinion suspending Winthrop from the practice of law for two years. The Court concluded that he had made a material misstatement of fact when he told the attorney for a social services agency, which had been asked to look into the elderly woman's circumstances and had gone to court in an attempt to freeze her accounts, that Nobani had been denied access to the woman's funds; the respondent had, in fact, been present when Nobani closed out one of the client's bank accounts and received a cashier's check for the balance of the account. This conduct, the Court explained, violated Rules 4.1 and 8.4(a)(4) of the Rules of Professional Conduct and former Supreme Court Rule 771 (now renumbered as Rule 770). The Court agreed with the Hearing Board's findings that respondent did not breach his fiduciary duty to his client, either by drafting the power of attorney or by failing to protect his client's interests when he accompanied Nobani to the client's bank, even though the respondent's conduct was suspicious and showed, at the very least, poor judgment. In imposing a suspension of two years, the Court found in aggravation that the respondent had previously been suspended for two years for dishonest and deceitful conduct, and that his misstatement to the attorney for the social services agency showed a disregard for the interests of his client. In mitigation, the Court noted the lack of evidence showing that the respondent knew of Nobani's plan to improperly convert his client's funds or that he personally benefitted from Nobani's conduct.

In re Joseph Anthony Martinez-Fraticelli, M.R. 18852. 03 RT 3002. Mr. Martinez-Fraticelli was disbarred on consent in 1998 following a conviction in federal court for theft of funds from city programs receiving federal monies. He was involved in a ghost-payrolling scheme at Chicago's City Hall from 1985 until 1992. The petitioner, who was initially licensed in 1979, fraudulently received over \$90,000 in wages and benefits while holding jobs but performing no work. He sought reinstatement of his law license in 2003 pursuant to Illinois Supreme Court Rule 767. The case proceeded to a hearing. The Hearing Board concluded that petitioner's reinstatement was appropriate finding that the evidence showed that petitioner is rehabilitated and possesses the present good character necessary to return to the practice of The Hearing Board believed the law. petitioner's expressions of remorse and noted the testimony of numerous representatives of petitioner's church who testified that since his release from prison, petitioner openly disclosed his criminal conduct, expressed genuine contrition for his illegal acts, and has led an exemplary life.

The Administrator filed exceptions and the Review Board affirmed the findings and Hearing Board recommendation. The Administrator filed a petition for leave to file exceptions and argued that both the Hearing and Review Boards failed to give adequate consideration to the serious nature of petitioner's prior misconduct and petitioner's lack of candor in failing to take responsibility for his prior misconduct. Petitioner argued that the Hearing Board correctly considered petitioner's present state of mind in recommending reinstatement and the record reflected that petitioner understood the seriousness of his misconduct and acknowledged the wrongful nature of his actions. The Court heard oral arguments on January 11, 2006. Disciplinary cases reach the Court in several ways. Chart 14 reflects the actions taken by the Supreme Court in disciplinary matters in varying procedural contexts in which those matters are presented. Chart 15 tracks the type of misconduct that led to the 167 sanctions entered in 2005.

Chart 14: Orders Entered by Supreme Court in Disciplinary Cases in 2005

А.	Motions for disbarment on consent: Rule         762(a)         Allowed	E.	Motions to approve and confirm report of         Hearing Board: Rule 753(d)(2)         Allowed       40         Denied       0         Total       40
В.	Petitions for discipline on consent: Rule 762(b) Allowed: Suspended	F.	Petitions for interim suspension due to <u>conviction of a crime: Rule 761(b)</u> Rule enforced and lawyer suspended
	probation ordered		Petitions for reciprocal discipline: Rule 763         Allowed       23         Denied       0         Total       23
C.	Petitions for leave to file exceptions to report and recommendation of Review Board: Rules 753(e)(1) and 761 Denied, and sanctions recommended by	H.	Petitions for reinstatement: Rule 767         Denied       1         Allowed       1         Petition withdrawn       2         Total       4
	Review Board imposed	I.	Motions to revoke probation: Rule 772         Allowed, probation revoked/stayed,         and respondent suspended         Denied         0         Total
D.	Motions to approve and confirm report of         Review Board: Rule 753(e)(6)         Allowed       6         Denied       0         Total       6	J.	Petitions for interim suspension: Rule 774 Rule enforced and lawyer suspended 10 Denied

	Number of Cases in Which Type of Misconduct Was Sanctioned					
Types of Misconduct	I y] Disbarment		vas Sanction Censure	eu Reprimand**		
				•		
Total Number of Cases:	32	106	24	6		
Improper management of client or third party						
funds, including commingling and	10	26	1	0		
conversion						
Neglect or lack of diligence Fraudulent or deceptive activity				2		
Criminal conduct by the lawyer				0		
Failing to communicate with client, including				0		
failing to communicate with chent, including	0	4.4	0	2		
Failure to provide competent representation			9	2		
Fee violations, including failing to refund	2	1 /		0		
unearned fees	5	33	2	1		
Failure to cooperate with or false statement				1		
to disciplinary authority	9	28	0	0		
Not abiding by a client's decision concerning		20				
the representation or taking unauthorized						
action on the client's behalf	4	3	0	1		
Improper withdrawal, including				1		
failure to return file	5	10	1	1		
Conflict of interest (financial assistance to client)	0	1	3			
Conflict of interest (between current clients)	0	7	2	1		
Conflict of interest (lawyer's own interests)	2		0	0		
Conflict of interest (improper business transaction						
with client)			0	0		
Conflict of interest (improper agreement with client to limit lawyer's liability or avoid						
disciplinary action)				0		
Conflict of interest (former client)	0			0		
Threatening to present criminal/disciplinary charge	s1		0	0		
Filing false, frivolous or non-meritorious claims		0	_			
or pleadings				1		
Counseling/assisting a client in criminal or	0			0		
fraudulent conduct	0			0		
Misrepresentation to a tribunal				0		
Misrepresentation to clients to cover up neglect				0		
Misrepresentation to third persons	0 1		1	0		
Unauthorized practice in another jurisdiction	1		0	0		
Practice after failure to register						
Practice after suspension						
Improper solicitation or advertising						
Failure to supervise lawyer's employees Failure to report conviction to ARDC	······0 ······	I	0	1		
			0	0		
Improper communication with a represented person	1	1	0	1		
Failure to comply with Rule 764 Failure to notify the ARDC of change of address	∠	U	······································	0		
Improper gift to judge/court employee Breach of client confidences	0 0	1 N	U 0	U 1		
Totals exceed 168 cases because in most ca				1		
<ul> <li>* Includes 80 suspensions, 21 suspensions sta</li> </ul>		<b>V I</b>		rminated		
TUCHUUES OU SUSDERSTOUS. Z.1. SUSDERSTOUS SIZ	iyeu iii pait ui ciitii	CIV DV DIODALIOH AND	5 DIODATIONS LE	minaicu.		

# Chart 15: Misconduct Committed in the 168 Disciplinary Cases Decided in 2005\*

# E. Supreme Court – Non-Disciplinary Action

In addition to activity in disciplinary cases, the Supreme Court entertains pleadings in nondisciplinary matters that affect an attorney's status. Chart 16 reflects the orders entered in such cases during 2005.

Chart 16: Non-Disciplinary Actions by the Supreme Court for 2005

А.	Rule 759
	Petitions for restoration to active status:
	Allowed
	Allowed with conditions
	Withdrawn without prejudice
	Referred to Hearing Board for hearing on petition <u>1</u>
	<i>Total</i>
B.	Rule 758
	Petitions for involuntary transfer to inactive status due to mental disability or
	substance addiction:
	Allowed
	Denied
	Total 1
C.	Rule 752
	Petitions by complainant to require Administrator to further investigate charges or
	expedite proceedings:
	Allowed 0
	Denied
	Total 1
D.	Rule 383
р.	Motions for supervisory order:
	Allowed
	Denied
	Demea <u>1</u> Total
1	10100 1

# Chart 17: Caseload Trends: 1993-2005

]	Number of Registered Attorneys	% of Growth Over Prior Year	Investigations Docketed Per Attorney	Closure By Administrator No Misconduct Alleged	Closure By Administrator After Investigation	Closure By Inquiry After Investigation	Complaint Voted By Inquiry Board
1993	63,328	3.6%	6,345		5,422		241
1994	65,163	2.9%			5,125		247
1995	67,121	3.0%			5,134	73	277
1996	68,819	2.5%			4,946		
1997	70,415	2.3%	6,293		5,018		
	,		,	,			
	,		,	,			
				,			
				1.460			

	Matters Filed With Hearing Board	Matters Concluded at Hearing Board	Matters Filed With Review Board	Matters Concluded at Review Board	Sanctions Ordered By Court
1993					114
1994					
1995					148
1996					
1997					117
1998					
1999					116
2000					
2001					
2002					
2003					
2004					149
2005	144	134	28	47	167

# III. Amendments to the Rules Regulating the Profession

#### A. Supreme Court Rule 799: Establishing Professionalism Commission

On September 29, 2005, the Supreme Court adopted Rule 799, establishing a permanent on Professionalism. Commission The Commission is a direct outgrowth of the Supreme Court Committee on Professionalism, created in November 2001. Illinois is believed to be one of only 13 states with a permanent commission to promote professionalism. The Commission was established to improve civility among lawyers, their clients and judges in The Commission will develop and Illinois. approve professionalism and related courses certified under the MCLE program, serve as a resource for information on professionalism, and make recommendations to the Court on improving the profession. The Commission will have no authority to impose discipline upon any member of the bar or bench.

In December 2005, the Court appointed the 14 members of the Commission, including David F. Rolewick, a Wheaton lawyer with the law firm of *Rolewick & Gutzke*, as chairperson. On March 1, 2006, the Court appointed Cheryl Niro as executive director. Ms. Niro is a former president of the Illinois State Bar Association (1999-2000) and was formerly with the law firm of *Quinlan & Carroll* in Chicago. The Commission is funded entirely by lawyers through a \$10 increase in the annual registration fee, as provided in amendments to Rules 751 and Rule 756.

#### B. Supreme Court Rules 790 et seq.: Minimum Continuing Legal Education Requirement

Also on September 29, 2005, the Supreme Court adopted Rules 790 *et seq.* requiring all lawyers who maintain an active status license in Illinois to take a certain number of hours of legal instruction. For the first reporting period, lawyers must earn 20 hours of credit over a twoyear period, gradually increasing to 24 hours during the next two years, and 30 hours every two years thereafter. The reporting period begins July 1, 2006, for lawyers whose last names begin with the letters A thru M, and July 1, 2007, for those whose last names begin with the letters N thru Z.

On November 23, 2005, the Court appointed the nine-member board to oversee the new program, chaired by Rock Island lawyer Jack Brooks, a partner in the law firm of *Brooks & Trinrud P.C.* On April 11, 2006, the Court approved the appointment of Karen L. Johnson, as the Director of the MCLE Board. Further information on the MCLE Board and the MCLE rules can be obtained from the board's website at *www.state.il.us/court/MCLE/.* 

The Court also made changes to Rules 756(a)(5), (a)(6), and (c), and 759(a) and (c), to implement the MCLE requirement.

### C. Supreme Court Rule 766: Referrals to LAP

On March 29, 2006, effective immediately, the Court amended Rule 766, to allow the Administrator to make a referral to the Lawyers' Assistance Program (LAP) during an otherwise confidential stage of a matter when investigation has revealed reasonable cause to believe that a respondent is or may be addicted to alcohol or other chemicals, is or may be abusing the use of alcohol or other chemicals, or is or may be experiencing a mental health condition or other problem that is impairing the respondent's ability to practice law.

# IV. Amendments to ARDC Commission Rules and Policies Governing Disciplinary Proceedings

### A. Commission Policies

Three policies were adopted by the Commission, effective June 2005. The first policy prohibits a Board member from representing a respondent in any disciplinary proceeding pending or filed during his or her term as a Board member. The second policy concerns the circumstance of Board members being asked or subpoenaed to testify in a proceeding before the Hearing Board. Under this policy, a Board member may not testify as an expert witness in any matter before the Hearing Board, and as is true for judges (Cannon 62B), may not *voluntarily* testify as a character witness in a matter before the Hearing Board. The third policy sets forth circumstances in which a Board member would be required to recuse from participation in a matter. These policies are posted on the ARDC website at *www.iardc.org/policiesandorders.html*. A copy also may be obtained by calling the ARDC Clerk's Office at (312) 565-2600.

#### **B.** Amendments to Commission Rules

#### 1. Com. Rule 251: Discovery

Effective September 30, 2005, the Commission amended Com. Rule 251, adding paragragh (b), codifying the work product privilege and procedures for implementing the privilege in disciplinary proceedings.

# 2. Com. Rule 253: Disclosure of Witnesses

Effective September 30, 2005, the Commission amended Com. Rule 253(a) and (b) requiring the parties to include in their witness disclosure reports an identification of the subject matter of the witness' knowledge and to disclose the reports of any experts who will testify at hearing, and modifying the provision barring the testimony of witnesses if disclosures were not adequate.

### 3. Com. Rule 302: Briefs

Effective May 31, 2005, the Commission amended Com. Rule 302(d), to impose certain format requirements on briefs filed with the Review Board.

#### 4. Com. Rules 411 and 412: Reinstatement

2005. Effective September 30, the Commission amended Com. Rule 411(c) to require petitioners filing a petition for reinstatement to show proof of payment of any disciplinary costs imposed and the reimbursement for all Client Protection payments made as the result of the petitioner's misconduct. Com. Rule 412 was amended, also effective September 30, 2005, providing for the assignment of the petition to a chair of the Hearing Board upon notice from the Court that petition has been filed.

### V. Commission Programs

#### A. Commission Web Site

In October 2004, the Commission launched a searchable database of disciplinary decisions on the Commission web site (www.iardc.org). With up to 60,0000 visitors to the site in a month, the web site also includes the Master Roll of Attorneys in Illinois, which enables the user to search the Master Roll for certain basic public registration information, including business address and public disciplinary information about Illinois lawyers. Beginning with the 2006 registration, lawyers were able to register on-line. The Commission regrets that there were some initial technical difficulties in using the system and appreciates the patience of those lawyers who attempted to use the on-line system. The availability of on-line registration will be helpful throughout the year in enabling lawyers to view and make changes to their registration information. This will help keep the Master Roll current and assist lawyers in notifying the ARDC of any change of address within 30 days of the change as provided in Supreme Court Rule 756(c).

### **B.** Ethics Inquiry Program

The Commission's Ethics Inquiry Program is a telephone inquiry service that allows Illinois attorneys to call for help in resolving hypothetical ethical dilemmas. To make an inquiry, please call the Commission offices in Chicago (312-565-2600) or Springfield (217-522-6838). Additional information about the program can be obtained at *www.iardc.org/ethics.html*.

#### C. Client Protection Program

The Supreme Court of Illinois created the Client Protection Program (CPP) in 1994 to reimburse clients who lost money as a result of the dishonest conduct of a lawyer. Supreme Court Rule 780 directed the ARDC to administer the program and to pay claims with sums allocated from the Disciplinary Fund. The program is financed by the annual registration fees that Illinois lawyers pay pursuant to Supreme Court Rule 756.

Over the life of the program, it has received more than 2,500 claims, and has awarded a total \$4,844,825 to reimburse 1181 victims. The program's claims history is reflected below in Chart 18. The number of claims filed and the amount of awards paid per year have varied widely, but in recent years the numbers have trended upward. In 2004, a record 357 claims were filed, and the program paid out \$617,772. In 2005, the program awarded a record \$951,173 on a record 179 approved claims.

Year	Claims filed	# Claims Approved	# Claims Denied	For Claims Approved, # Respondent Attys	Total Amounts Paid	Losses Not Reimbursed Because of Caps and Proration
1994	213	40	26	29	\$162,111	\$185,748
1995	152	107	80	49	\$453,799	\$2,549,300
1996	197	119	74	52	\$504,619	\$1,299,867
1997	267	103	94	48	\$321,628	\$787,000
1998	219	73	108	41	\$257,682	\$1,049,152
1999	153	141	88	44	\$397,583	\$7,171,800
2000	169	73	87	45	\$218,880	\$371,592
2001	161	68	88	31	\$266,419	\$393,657
2002	187	57	86	31	\$215,564	\$707,000
2003	208	68	83	31	\$477,595	\$1,446,583
2004	357	153	113	40	\$617,772	\$3,413,793
2005	242	179	132	46	\$951,173	\$2,878,082
Totals	2,525	1181	1059	487	\$4,844,825	\$22,253,574

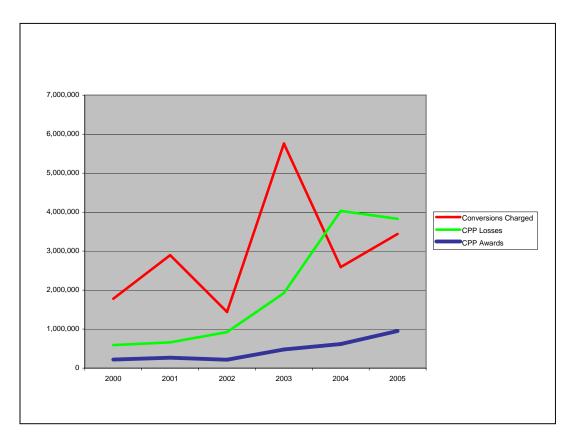
Chart 18: Client Protection Program Claims: 1994-2005

Although total payments have increased over the last few years, many theft-related losses have not been reimbursed due to claim caps and prorations. Over the life of the program, caps and prorations have resulted in more than \$22,000,000, 82%, in otherwise eligible losses not being paid. The per-claim cap is currently \$25,000 and the aggregate payment arising from the conduct of any one attorney is capped at \$250,000. Claims are prorated at the end of each year when the amounts approved exceed the amount budgeted by the Commission for the year, supplemented by any reimbursements recouped or interest earned on the fund. For 2005, the Commission began the year budgeting \$600,000 despite estimates that approved claims for the year would total about \$1.2 million. The Commission agreed to revisit that decision at the end of the year, and having seen the extremity of the client losses, the Commission decided

to add \$300,000 from funds saved in other parts of the budget to pay the 2005 CPP claims.

The increases in claims and payouts track the trends noted in discipline. The number of formal disciplinary cases has risen steadily since 2001. Filings of new complaints at the Hearing Board peaked to the highest ever in 2004, and disciplinary orders entered by the Court reached the highest number ever in 2005. Particularly relevant for purposes of the Client Protection Program, the incidence and extremity of conversions reported to the ARDC rose over those years. The following Chart 19 shows the spike in conversion amounts alleged in complaints and name strike petitions filed in 2003, with the resulting increases in losses incurred by and amounts paid to clients whose CPP claims were considered in the following years.

#### Chart 19: Amounts of Conversions Charged in Disciplinary Complaints, CPP Claims Paid, and Losses Incurred by Claimants Paid 2000 – 2005



Lawyers impaired by addiction or mental illness contributed disproportionately to the spike in awards. A review of data concerning lawyers disciplined between 1998 through 2005 showed that 28% (255 of 899) of all those disciplined in that period<sup>1</sup> were impaired by addiction or a mental health issue. By comparison, 189 of all those disciplined generated Client Protection claims, and 37%, 69 of those 189, were identified as impaired. The conduct of those impaired attorneys led to payment of \$1,080,639 in

<sup>1</sup> The study did not include lawyers who were disciplined reciprocally under Supreme Court Rule 763 based upon discipline imposed in another state. Information available in such cases is typically only that transmitted by the other state, and states vary widely in how impairments are considered.

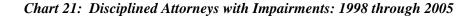
awards, 40% of the \$2,702,014 total paid out between 1998 and 2005. Chart 20 below shows the impairments, the number of attorneys in each impairment category, and the resulting CPP awards by category.

Impairment	Attorneys	Amounts
Gambling	8	\$339,593.00
Gambling with Addiction and/or Depression	4	\$184,691.00
Depression	17	\$117,321.00
Alcohol	18	\$120,022.00
Alcohol and Other Drugs	5	\$69,087.00
Depression and Drugs	2	\$68,372.00
Cannabis or Other Unknown Drug	2	\$45,748.00
Other Mental Illness	2	\$17,473.00
Alcohol and Mental Illness	4	\$38,738.00
Cocaine	3	\$31,162.00
Bipolar	3	\$29,465.00
Alcohol, Other Drugs, and Depression	1	\$18,967.00
	69	\$1,080,639.00

Gambling was by far the most costly of the impairments identified. The relatively few lawyers whose conduct led to CPP awards and who were identified as being impaired by compulsive gambling (12) accounted for \$524,284 in CPP awards, just barely less than the amounts paid due to the conduct of all other 57 impaired lawyers (\$556,355).

Charts 21 and 22 below further illustrate the disparate impact of impairments on program losses. The charts consolidate impairment data into four major categories: gambling, combination of alcohol, other drugs, and/or mental illness (without gambling), depression alone, and other mental illness alone. Chart 21 compares the number of attorneys in each impairment category responsible for CPP awards with the total number of disciplined attorneys in the same impairment category. The data shows that 55% (12 out of 22) of the disciplined lawyers identified as having a gambling problem generated CPP awards. On the other end of the spectrum, only 14% of the disciplined lawyers with mental illness (5 of 35) were the cause of CPP awards.

Chart 22 shows the relationship between total program awards between 1998 and 2005 in the amount of \$2,702,014 and impairments, depicting the amount associated with the four impairment categories from Chart 21, as well as amounts associated with two attorneys about whom there was a suggestion of gambling-related impairments that could not be confirmed. Gambling-related claims (generated by only 7% of the lawyers responsible for CPP claims) accounted for awards totaling \$780,282, 28% of the all amounts paid over that period. By comparison, claims generated by lawyers with alcohol impairments (who represented one-quarter of all attorneys who generated CPP awards) accounted for payments of \$392,096, only 15% of the total.



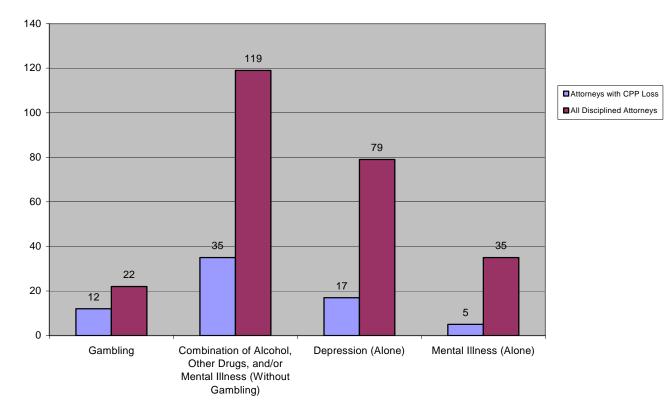
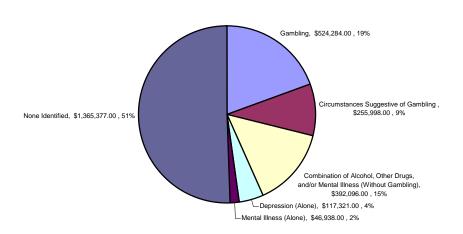


Chart 22: CPP Award Amounts by Attorneys' Impairments: 1998 - 2005



If nothing else, the data show the importance of the ARDC disciplinary staff being trained to recognize gambling addictions and being directed to address cases that might involve gambling as a high priority, focusing on blocking the lawyer's ability to access other clients' money. For the most part, though, gambling addictions tend to stay hidden until much of the harm has already been done, and it remains unlikely that a discipline reaction alone will contain the CPP claims associated with gambling.

In administering the Client Protection Program over the past twelve years, the Commission has witnessed first hand the damage done when a lawyer betrays the trust of clients. The victims of lawyer misconduct are often the most vulnerable among us, inclined to trust their lawyers implicitly and not even consider that their trust may not be deserved. Vulnerable or not, a client who has been defrauded by his or her own lawyer has a profound sense of betrayal that is projected upon our whole profession. When the profession steps in and addresses the betrayal through both effective discipline *and* a substantial reimbursement of loss, the damage to the reputation of the legal profession can be significantly mitigated. For the cynics among us, the goal may seem wholly speculative, but letters from clients who have received Client Protection awards repeat as a theme that the clients are impressed that the legal profession is so unwilling to countenance what their lawyers did to them as to fund a program to reimburse the loss. In the words of a claimant whose lawyer converted and gambled away the \$20,000 proceeds of her personal injury case: "Please know that I am very grateful for the reimbursement check, and also for the consideration given by all those involved with the Client Protection Program in general. How wonderful to know that the majority of attorneys are trustworthy and that they personally support this program."

Unfortunately, when the clients' losses far exceed the amount that can be reimbursed, the redemptive value of the Program weakens considerably. The Commission is working toward a model for funding the Client Protection Program that will accommodate the variable and unpredictable nature of claims, that will avoid the present competition for resources between the Client Protection Program and the disciplinary system in times when lawyer misconduct peaks, and that will allow more substantial reimbursements.

#### D. Education

#### 1. Illinois Professional Responsibility Institute: Professionalism Seminar

Since November 1996, the Commission has sponsored a seminar on law office management issues and ethical obligations of lawyers. The seminar is held three times a year for lawyers who are required to attend as part of their disciplinary sanctions or who attend voluntarily. The Commission will continue to present the seminar for lawyers with law office management difficulties. More information may be obtained from the Commission web site at *www.iardc.org*.

#### V. Commission Board Appointments

#### A. Review Board Appointments

#### Retirement of Kevin M. Forde

On December 31, 2005, Kevin M. Forde

concluded his term on the Review Board. He was a member of the Review Board since 1997. Mr. Forde has his own law firm, *Kevin M. Forde Ltd.*, in Chicago, concentrating in trial and appellate practice. He is a past president of the Chicago Bar Association (1981-82), and previously served on the boards of the Appellate Lawyers Association and American Judicature Society.

#### Appointment of William R. Quinlan

Effective January 1, 2006, the Court appointed William R. Quinlan of Chicago to a three-year term to serve on the Review Board. Mr. Quinlan is founding partner of the Chicago law firm *Quinlan & Carroll, Ltd.* He is a former Justice of the Illinois Appellate Court and a former Judge of the Circuit Court of Cook County. Mr. Quinlan was admitted to practice in Illinois and received his J.D., cum laude, from Loyola University of Chicago in 1964. He was appointed to fill the vacancy left by the retirement of Kevin Forde. His term expires December 31, 2008.

#### **B.** Hearing Board Appointment

#### Arthur B. Smith Named to Newly-Created Position of Assistant Hearing Board Chair

Arthur B. Smith was appointed to serve as Assistant Hearing Board Chair in April 2006. This position was created by the Commission to assist the Chair of the Hearing Board and act in the Chair's absence. Mr. Smith was first appointed to the Inquiry Board in 1980 and later became a member of the Hearing Board, where he has served since 1986. He is a partner in the labor and employment law firm of *Ogletree*, *Deakins, Nash, Smoak & Stewart, P.C.* in Chicago. He received his J.D. from the University of Chicago in 1969.

#### V. Financial Report

The Commission engaged the services of Legacy Professionals LLP to conduct an independent audit as required by Supreme Court Rule 751(e)(7). The audited financial statements for the year ended December 31, 2005, including comparative data from the 2004 audited statements, are attached. In addition, a five-year summary of revenues and expenditures as reported in this and prior audited statements appears after the text in this section.

For 2005, Commission revenue from fees grew 2.2% over fees collected in 2004. The growth was a welcome relief from the average 1.3% rate of growth in fee revenues since 2001, hopefully signaling a return to more historic rates that averaged closer to 3% growth per year. In addition, higher interest rates and a return to more substantial sums collected for reimbursement of costs and Client Protection claims helped bring total revenue growth to 4.5% over 2004, substantially better than the average -.25% experienced since 2001.

Nevertheless, the impact of depressed

revenues since 2001 remains a significant factor for Commission finances. Actual revenues since 2000, when the Commission submitted the request for a fee increase, have fallen more than \$3 million below what the Commission had projected at the time the increase was sought.

The same economic trends that depressed revenues produced more discipline cases, and, in particular, more cases involving misappropriation of substantial amounts of money. Over the years since 2000, the number of new disciplinary complaints filed at the Hearing Board grew, peaking in 2004 at 156, an 11% increase over the prior year's high of 141. The number of sanction orders entered by the Court hit an all time high of 167 in 2005, a 12% increase over the prior year's total of 149, which itself had been an all time high. As discussed in greater detail above, pressure on the Client Protection Program followed in lock step, resulting in the highest number of claims ever submitted in 2004, and then, in 2005, the highest number of claims ever allowed and the highest total awards ever paid.

As a result, it has been a significant challenge to keep expenditures since 2000 within the amounts projected in connection with the 2000 fee proposal. While the Commission succeeded in doing so, there was no room for significantly reducing expenditures over that time frame.

The result of the experience since 2001 has been that expenditures were supported by dipping into the reserve two years before the 2000 projections would have indicated. Thus while the Commission projected in 2000 that the proposed fee structure would fund operations and maintain an adequate reserve through 2008, it is now apparent that this fee structure will support operations and a prudent reserve only through 2006. The Commission has submitted its assessment and a proposal for a future funding plan to the Supreme Court.

#### Attorney Registration and Disciplinary Commission of the Supreme Court of Illinois

#### Five Year Summary of Operations

	2005	2004	2003	2002		2001
Revenue						
Registration fees and delinquent charges	\$ 12,158,815	\$ 11,897,576	\$ 11,716,104	\$ 11,531,261	\$	11,434,636
Investment income						
Interest	461,504	281,816	272,336	492,902		802,206
Net unrealized (depreciation) of investments	(10,906)	(86,014)	(83,150)	(74,221)		36,530
Costs reimbursements collected	128,036	106,223	65,374	131,012		49,704
Client protection reimbursements	34,785	30,041	-	-		-
Miscellaneous	 2,240	 -	 1,293	23,955		3,162
Total revenue	 12,774,474	 12,229,642	 11,971,957	 12,104,909		12,326,238
Expenditures						
Salaries and related costs	8,688,348	8,522,136	8,042,551	7,554,563		7,054,656
Travel expenses	105,353	96.862	105,250	92,122		95,217
Library and continuing education	152,474	179,152	173,191	166,361		155,324
General expenses and office support	1,953,714	1,953,849	1,815,962	1,827,255		1,748,924
Computer expense	212,009	137,304	153,814	173,993		199,360
Other professional and case-related expenses	983,152	967,780	942,123	903,775		783,260
Client protection program payments	951,173	617,772	477,595	215,566		266,419
Depreciation and amortization expense	 171,091	198,430	 180,641	 197,166	_	348,996
Total expenditures	 13,217,314	 12,673,285	 11,891,127	 11,130,801		10,652,156
Increase (decrease) in net assets	(442,840)	(443,643)	80,830	974,108		1,674,082
nerouse (decrease) in ner assets	(112,010)	(115,015)	00,000	<i><i>у</i>/ч,100</i>		1,074,002
Unrestricted net assets						
Beginning of year	 5,468,730	 5,912,373	 5,831,543	 4,857,435		3,183,353
End of year	\$ 5,025,890	\$ 5,468,730	\$ 5,912,373	\$ 5,831,543	\$	4,857,435
Other information at year end						
Number of active and registered attorneys	80,041	78,101	76,671	75,421		74,311
Registration fees	00,011	, 0,101	, 0,071	75,121		, ,,,,,,,,,
More than one year and less than three years	\$ 90	\$ 90	\$ 90	\$ 90	\$	90
More than three years	\$ 180	\$ 180	\$ 180	\$ 180	\$	180
Inactive/out of state	\$ 90	\$ 90	\$ 90	\$ 90	\$	90

Donn F. Bailey, Chicago Patricia C. Bobb, Chicago

#### Benedict Schwarz, II, Chairman, West Dundee

John R. Carroll, LaGrange R. Michael Henderson, Peoria John Paul Kujawski, O'Fallon Brian McFadden, Springfield

Terrence V. O'Leary

Millicent Proctor

Thomas A. Zimmerman, Jr.

#### 2005 BOARD MEMBERS

#### **Review Board**

Leonard F. Amari Daniel P. Duffy

#### Hearing Board

Michael R. Albert Jack O. Asher Derrick K. Baker\* Albert C. Baldermann\* Joseph A. Bartholomew Lawrence S. Beaumont Brian W. Bell Mary Pat Benz Carolyn Berning Robert M. Birndorf Michael L. Bolos\* Matthew Bonds\* Debra J. Braselton\* Howard H. Braverman\* Philip G. Brinckerhoff\* Terrence M. Burns Stuart Jay Chanen Robert A. Chapman\* Yehuda C. Cohen\* Richard Corkery\* David A. Dattilo\* Linda E. Davenport Champ W. Davis, Jr. William M. Dickson\* Yao Dinizulu\*

#### **Inquiry Board**

Paul M. Lisnek, Chair\* J. William Lucco, Chair\* David S. Mann, Chair\*

Lee J. Schoen, Chair\* Zafar A. Bokhari\* James D. Broadway\*

Joann Horton

John Walter Rapp, Jr. Chairman

Kevin M. Forde Stuart R. Lefstein

David Frisse

Bruce J. Meachum Cheryl I. Niro

John B. Whiton, Chairman

Brigid A. Duffield Donald Ray Jackson\* Albert O. Eck, Jr.\* Matthew J. Egan\* Thomas E. Eimermann\* Mark Fitzgerald\* Jill Flickinger\* Eldridge T. Freeman, Jr.\* William T. Gabbard\* John L. Gilbert\* Gary A. Grasso\* Richard A. Green\* Michael C. Greenfield John A. Guzzardo Michael A. Hall\* Pamela Hammond-McDavid\* Harry M. Hardwick\* Hermene Hartman Paul C. Hendren Terence M. Heuel\* Roxanna M. Hipple William H. Hooks William E. Hornsby, Jr. Edward W. Huntley\*

Ellen L. Johnson\* Robert E. Jones\* Larry R. Kane\* Mark L. Karasik Henry T. Kelly Cheryl M. Kneubuehl\* Leo H. Konzen Arden J. Lang\* Vincent A. Lavieri\* Sang-yul Lee\* Harvey N. Levin\* Judith N. Lozier\* Claire A. Manning\* Richard J. Mark\* Richard Matzdorff\* Edward J. Miller\* Stephen S. Mitchell\* Michelle M. Montgomery\* Nam H. Paik\* Roberta Parks\* Kenneth A. Peters\* Betty J. Phillips Thomas J. Potter James B. Pritikin

Jerry B. Gott\* Ralph Johnson\* Sharon L. Law\* Lon M. Richey\* David F. Rolewick Randall Rosenbaum\* Marshall R. Rowe\* Jean Rudd Eddie Sanders, Jr.\* Leonard J. Schrager\* Alec M. Schwartz\* James A. Shapiro Jason S. Sharps\* George M. Shur\* Geraldine C. Simmons\* Francis J. Skinner\* Arthur B. Smith, Jr. Melody Spann-Cooper\* John M. Steed, III Paula S. Tillman\* Katheryn H. Ward\* Valerie C. Wells Fran McConnell Williams\* David A. Winter Henry P. Wolff\* Thomas P. Young\* Richard W. Zuckerman

Maritza Martinez\* Willis Rollin Tribler\* Norvell P. West\*

\*Also serves on Oversight Committee

#### 2005 OVERSIGHT COMMITTEE

Louis T. Ascherman	William F. Carmody	Dennis S. Nudo
2005 CLIENT PROTECTION	N REVIEW PANEL	
James D. Parsons, Chair	Patrick T. Driscoll, Jr.*	John C. Keane



#### **Report of Independent Auditors**

To the Commissioners of Attorney Registration and Disciplinary Commission of the Supreme Court of Illinois

We have audited the accompanying statements of financial position of Attorney Registration and Disciplinary Commission of the Supreme Court of Illinois (the Commission) as of December 31, 2005 and 2004 and the related statements of activities and of cash flows for the years then ended. These financial statements are the responsibility of the Commission's management. Our responsibility is to express an opinion on these financial statements based on our audits.

We conducted our audits in accordance with auditing standards generally accepted in the United States of America. Those standards require that we plan and perform an audit to obtain reasonable assurance about whether the financial statements are free of material misstatement. An audit includes examining, on a test basis, evidence supporting the amounts and disclosures in the financial statements. An audit also includes assessing the accounting principles used and significant estimates made by the Commission's management, as well as evaluating the overall financial statement presentation. We believe that our audits provide a reasonable basis for our opinion.

In our opinion, the financial statements referred to above present fairly, in all material respects, the financial position of Attorney Registration and Disciplinary Commission of the Supreme Court of Illinois as of December 31, 2005 and 2004 and the changes in net assets and cash flows for the years then ended, in conformity with accounting principles generally accepted in the United States of America.

Legacy Professionals LLP

February 6, 2006

1617 B. 17

· · ·

. . .

# STATEMENTS OF FINANCIAL POSITION

December 31, 2005 and 2004

	<u>2005</u>	2004
Assets		
Current assets		
Cash and cash equivalents	\$ 10,002	\$ 76,289
Short-term investments	20,104,806	19,460,586
Accrued interest receivable	83,821	42,546
Accounts receivable	20,765	5,695
Prepaid expenses	90,251	93,987
Total current assets	20,309,645	19,679,103
PROPERTY AND EQUIPMENT - net	538,839	549,026
Long-term investments	430,767	329,841
Total assets	<u>\$ 21,279,251</u>	<u>\$ 20,557,970</u>
LIABILITIES AND NET ASSETS		
CURRENT LIABILITIES		
Cash overdraft	\$ 496,601	\$ -
Accounts payable and other accruals	1,109,135	758,239
Amounts held for others	1,789,210	1,070,801
Accrued vacation	282,126	271,969
Deferred registration fees	8,980,628	9,550,170
Deposits	11,382	7,728
Total current liabilities	12,669,082	11,658,907
Long-term liabilities		
Accrued Medicare replacement funding	1,394,683	1,239,665
Deferred rent expense	2,189,596	2,190,668
Total long-term liabilities	3,584,279	3,430,333
Total liabilities	16,253,361	15,089,240
UNRESTRICTED NET ASSETS	5,025,890	5,468,730
Total liabilities and net assets	\$ 21,279,251	\$ 20,557,970

See accompanying notes to financial statements.

# STATEMENTS OF ACTIVITIES

# YEARS ENDED DECEMBER 31, 2005 AND 2004

	2005	<u>2004</u>
Revenue		
Registration fees and delinquent charges	<u>\$ 12,158,815</u>	<u>\$ 11,897,576</u>
Investment income		
Interest	463,744	281,816
Net unrealized (depreciation) of investments	(10,906)	(86,014)
Total investment income	452,838	195,802
Cost reimbursements collected	128,036	106,223
Client protection reimbursements	34,785	30,041
Total revenue	12,774,474	12,229,642
Expenditures		
Salaries and related expenses	8,688,348	8,522,136
Travel expenses	105,353	96,862
Library and continuing education	152,474	179,152
General expenses and office support	1,953,714	1,953,849
Computer expenses	212,009	137,304
Other professional and case-related expenses	983,152	967,780
Client protection program payments	951,173	617,772
Depreciation and amortization expense	171,091	198,430
Total expenditures	13,217,314	12,673,285
CHANGE IN NET ASSETS	(442,840)	(443,643)
UNRESTRICTED NET ASSETS		
Beginning of year	5,468,730	5,912,373
End of year	\$ 5,025,890	\$ 5,468,730

See accompanying notes to financial statements.

# STATEMENTS OF CASH FLOWS

Years Ended December 31, 2005 and 2004

	<u>2005</u>	<u>2004</u>
Cash flows from operating activities		
Change in net assets	\$ (442,840)	\$ (443,643)
Adjustments to reconcile change in net assets to	,	
net cash provided by (used in) operating activities		
Net unrealized depreciation of investments	10,906	86,014
Depreciation and amortization expense	171,091	198,430
Investment security amortization	(5,729)	(69,072)
(Increase) decrease in assets		
Accounts receivable and accrued interest receivable	(56,345)	(9,408)
Prepaid expenses	3,736	(27,453)
Increase (decrease) in liabilities		
Accounts payable and other accruals	350,896	395,968
Amounts held for others	718,409	104,993
Accrued vacation	10,157	16,027
Deferred registration fees	(569,542)	336,836
Increase (decrease) in deposits	3,654	(2,390)
Accrued Medicare replacement funding	155,018	117,658
Deferred rent expense	(1,072)	32,783
Net cash provided by operating activities	348,339	736,743
Cash flows from investing activities		
Purchases of investment securities	(31,168,842)	(27,610,253)
Maturities of investment securities	30,418,519	26,922,840
Acquisitions of property and equipment	(160,904)	(237,274)
Net cash (used in) investing activities	(911,227)	(924,687)
CHANGE IN CASH AND CASH EQUIVALENTS	(562,888)	(187,944)
Cash and cash equivalents		
Beginning of year	76,289	264,233
End of year	\$ (486,599)	\$ 76,289

See accompanying notes to financial statements.

#### NOTES TO FINANCIAL STATEMENTS

#### DECEMBER 31, 2005 AND 2004

#### NOTE 1. GENERAL PURPOSE DESCRIPTION

The Attorney Registration and Disciplinary Commission of the Supreme Court of Illinois (Commission) was appointed by the Illinois Supreme Court (Court) under Rules 751 through 756 of the Court effective February 1, 1973, and subsequent additional rules and amendments. The Commission and the Office of the Administrator (Administrator) maintain the Master Roll of Attorneys, and investigate and prosecute claims against Illinois attorneys whose conduct might tend to defeat the administration of justice or bring the Court or the legal profession into disrepute.

Recent amendments to those rules and additional significant rules of the Court impacting the Commission's operations are as follows:

- Rule 756, as amended effective September 29, 2005, increased the annual registration fees for active lawyers licensed to practice law for three years or more from \$229 to \$239. As amended, the Rule provides that the Commission collect \$10 to be remitted to the Supreme Court Commission on Professionalism. The Rule also provides that \$7 is to be remitted to the Lawyers Assistance Program Fund, and that \$42 is to be remitted to the Lawyers Trust Fund. Rule 751(e)(6) as amended, imposes the duty to collect the above fees and remit them to the respective entities.
- Rule 773, as amended, provides that an attorney-respondent has a duty to pay certain costs associated with the disciplinary proceedings against the attorney-respondent, including witness fees, court reporting expenses, expert fees and document duplication fees. The Commission is limited to collection of \$1,000 for cost reimbursements, absent exceptional circumstances (see Note 3).
- Rule 769 provides that every attorney has a duty to retain all financial records related to the attorney's practice for a period of not less than seven years.
- Rule 780 establishes the Client Protection Program to reimburse claimants for losses caused by the dishonest conduct of Illinois lawyers. Pursuant to section (d) of the rule, the Commission annually allocates an amount of money to pay these claims.

#### NOTE 2. SUMMARY OF SIGNIFICANT ACCOUNTING POLICIES

**Basis of Accounting -** The financial statements of the Commission have been prepared on the accrual basis of accounting.

**Basis of Presentation** - The financial statements are presented in accordance with Statement of Financial Accounting Standard No. 117, *Financial Statements of Not-for-Profit Organizations*, which requires the Commission to report information regarding its financial position and activities according to three classes of net assets: unrestricted net assets, temporarily restricted net assets and permanently restricted net assets. The Commission does not have any temporarily restricted or permanently restricted net assets.

**Cash and Cash Equivalents** - For purposes of the statement of cash flows, cash and cash equivalents include all deposits in checking and savings accounts. Money market accounts and cash balances held in investment trust accounts are not considered cash equivalents, since the Commission intends to reinvest these funds.

#### Accounts Receivable - Cost Reimbursements and Client Protection Program

**Reimbursements** - The Commission fully reserves reimbursements owed by attorneys under the cost reimbursement program and Client Protection Program. Whether the Commission can fully collect all reimbursements is dependent upon each identified attorney's ability to pay and the current economic environment. Therefore, the Commission records these reimbursements as revenue under the cost recovery method when the reimbursements are received.

**Property and Equipment** - Property and equipment are stated at cost. Major additions are capitalized while replacements, maintenance and repairs which do not improve or extend the lives of the respective assets are expensed currently. Depreciation and amortization are provided over the estimated useful lives of the assets or asset groups, principally on the straight-line method. Upon disposal of assets, gains or losses are included in income. Leasehold improvements are amortized over the shorter of their estimated useful lives or the remaining lease period.

The estimated useful lives of the property and equipment are as follows:

	Years
Computer and related equipment	3
Office furniture and equipment	5
Library	7
Leasehold improvements	7 - 15

**Investments** - Investments are stated at fair value, which generally represents quoted market value as of the last business day of the year. Investments in money market accounts are carried at cost, which approximates market value. For U.S. Treasury bills, the difference between the cost and fair value is recorded as interest income.

#### NOTE 2. SUMMARY OF SIGNIFICANT ACCOUNTING POLICIES (CONTINUED)

Amounts Held for Others - Amounts held for others at December 31, 2005 and 2004 consist of funds collected for the Lawyers Assistance Program of \$191,443 and \$152,881, the Lawyers Trust Fund of \$1,149,071 and \$917,920, and the Supreme Court Committee on Professionalism of \$448,696 and \$0 respectively, which were remitted subsequent to year end.

**Deferred Registration Fees** - The Commission is funded by an annual registration fee assessed on Illinois attorneys. The annual fee for the subsequent year is billed before November 1 and is due January 1. Deferred registration fees represent the fees for next year received in the current year.

**Deposits** - Portions of these funds are the reinstatement deposits that accompany the petition of any attorney who is filing for reinstatement under rule 767. The amount the attorney actually owes will be assessed at the conclusion of the proceedings. Reinstatement deposits held at December 31, 2005 and 2004 are \$4,500 and \$3,000 respectively. The remaining deposits consist of funds owed by any attorney, who has been the subject of a disciplinary proceeding or who is in receivership, to the attorney's former clients who have not been located. At December 31, 2005 and 2004, the amounts held are \$6,882 and \$4,728 respectively.

**Deferred Rent Expense** - Deferred rent expense consists of a combination of "free rent" and past and future lease incentive payments from the landlord. The Commission is recognizing operating lease expense on the straight-line basis over the term of the lease.

**Income Taxes** - The Internal Revenue Service has determined that the Commission is exempt from Federal income taxes as an instrumentality of the State of Illinois.

**Use of Estimates** - The preparation of financial statements in conformity with accounting principles generally accepted in the United States of America requires the Commission to make estimates and assumptions that affect certain reported amounts and disclosures in the financial statements. Actual results may differ from those estimates.

**Concentrations of Risk** - The Commission places its cash with financial institutions deemed to be creditworthy. Cash balances may at times exceed federally insured deposit limits.

**Functional Allocation of Expenses** - The Commission has allocated certain administrative expenses, such as salary costs, among the various programs benefited. These allocations have been based on management's estimate of time incurred on these programs or other reasonable and consistent methodology. (See Note 4).

#### NOTE 3. COST REIMBURSEMENTS

The Commission receives cost reimbursements for investigative and disciplinary costs from disciplined attorneys. Cost reimbursement is billed at the time that discipline is imposed by the Court, but may not be a total reimbursement or match the period in which the investigative disciplinary costs were incurred. The Commission is limited to \$1,000 in cost reimbursement for each disciplined attorney, absent exceptional circumstances. During the years ended December 31, 2005 and 2004, the Commission regularly sought entry of judgments by the Court with interest at the rate charged by the State of Illinois for all invoices not paid within 30 days of the initial billing. This interest rate was 9% for both 2005 and 2004. The Commission has also established payment plans for disciplined attorneys.

# NOTE 4. FUNCTIONAL EXPENSES BY NATURAL CLASSIFICATION

An analysis of the Commission's functional expenses, by natural classification, is as follows for the years ended December 31, 2005 and 2004:

	2005			
	Registration		Administration	
	and	Client	and	
	Discipline	Protection	Support	<u>Total</u>
Salaries and related expenses	\$ 7,125,746	\$ 193,768	\$ 1,368,834	\$ 8,688,348
Travel expenses	78,902	1,134	25,317	105,353
Library and continuing education	124,264	3,527	24,683	152,474
General expenses and office support	1,606,855	43,364	303,495	1,953,714
Computer expenses	172,785	4,904	34,320	212,009
Other professional and case-related				
expenses	944,138	2,206	36,808	983,152
Client protection program payments	-	951,173	-	951,173
Depreciation and amortization expense	139,438	3,957	27,696	171,091
Total expenditures	\$10,192,128	\$1,204,033	<u>\$1,821,153</u>	\$ 13,217,314

	2004				
	Registration		Administration		
	and	Client	and		
	Discipline	Protection	<u>Support</u>	Total	
Salaries and related expenses	\$6,987,920	\$ 198,237	\$ 1,335,979	\$ 8,522,136	
Travel expenses	74,550	1,056	21,256	96,862	
Library and continuing education	146,128	4,128	28,896	179,152	
General expenses and office support	1,606,396	43,429	304,024	1,953,849	
Computer expenses	111,994	3,163	22,147	137,304	
Other professional and case-related					
expenses	911,138	2,782	53,860	967,780	
Client protection program payments	-	617,772	-	617,772	
Depreciation and amortization expense	161,853	4,572	32,005	198,430	
Total expenditures	<u>\$9,999,979</u>	<u>\$ 875,139</u>	\$1,798,167	\$ 12,673,285	

#### **NOTE 5. INVESTMENTS**

Investments at December 31, 2005 and 2004 consist of the following:

	<u>20</u>	05	<u>2004</u>		
	Cost	Fair Value	Cost	Fair Value	
U.S. Treasury notes and bills	\$ 17,571,792	\$ 17,587,650	\$ 17,352,165	\$ 17,374,475	
Money market account	2,947,923	2,947,923	2,415,952	2,415,952	
Total	\$ 20,519,715	\$ 20,535,573	<u>\$ 19,768,117</u>	<u>\$ 19,790,427</u>	

2000 - 100 -

Short-term investments are readily liquid investments that mature within one year. Long-term investments are holdings with maturities in excess of one year.

The following table lists the maturities of securities held for the years ended December 31, 2005 and 2004:

	<u>20</u>	005	<u>2004</u>		
	Cost	Fair Value	Cost	Fair Value	
Due on demand or in one year or less	\$ 20,096,501	\$ 20,104,806	\$ 19,459,580	\$ 19,460,586	
Due after one year to five years	423,214	430,767	175,328	186,719	
Due after five years			133,209	143,122	
Total	\$ 20,519,715	\$ 20,535,573	\$ 19,768,117	\$ 19,790,427	

# NOTE 6. PROPERTY AND EQUIPMENT

Property and equipment at December 31, 2005 and 2004 consist of the following:

	<u>2005</u>	<u>2004</u>
Office furniture and equipment	\$ 1,316,309	\$ 1,315,002
Computer and related equipment	745,297	706,881
Library	63,494	56,682
Leasehold improvements	349,980	316,081
	2,475,080	2,394,646
Less accumulated depreciation and amortization	(1,936,241)	(1,845,620)
Property and equipment - net	<u>\$    538,839</u>	<u>\$549,026</u>

#### NOTE 7. LEASE AND MAINTENANCE COMMITMENTS

The Commission leases its Chicago and Springfield offices under operating lease agreements. The Chicago office lease expires in May 2015. This lease provides for a minimum annual base rent plus related taxes and operating expenses. In addition, the lease provided 32 months "free rent" with the first rent payment made on January 1, 1996. Under the terms of an amendment, base rent was reduced from December 2003 through May 2008, and the landlord will provide certain rent concessions that will be available during the period from June 2008 to May 2009.

The Springfield office lease, which began in November 2002, has a term of 10 years and provides for a minimum annual rent. The lease gives the Commission the option to renew the lease for another five-year period.

Rent expense under all lease agreements was \$1,217,924 in 2005 and \$1,227,681 in 2004.

Future minimum lease payments, including estimated liability for taxes and operating expenses, relating to lease agreements in excess of one year are:

	Springfield	<u>Chicago</u>	<u>Total</u>
Year ending December 31,			
2006	\$ 87,315	\$ 1,147,930	\$ 1,235,245
2007	87,603	1,184,199	1,271,802
2008	89,046	1,138,709	1,227,755
2009	89,333	1,200,739	1,290,072
2010	90,777	1,376,221	1,466,998
Remaining	168,160	6,612,410	6,780,570
	<u>\$ 612,234</u>	\$12,660,208	<u>\$13,272,442</u>

#### NOTE 8. MEDICARE REPLACEMENT RESERVE TRUST

On August 9, 1985, the Commission formed a trust to replace the Medicare coverage lost by its employees when the Social Security Administration ruled that Commission employees were ineligible for benefits.

Previously, the Commission had committed to pay the future cost of Medicare premiums for former employees who were employed by the Commission and met certain criteria before March 31, 1986. Furthermore, the Commission agreed to pay eligible former employees' reimbursement credits for supplemental medical and hospitalization insurance coverage beginning at age 65. Therefore, the Commission records a liability associated with its employees' lost Medicare coverage and supplemental health benefits for retirees.

The Commission engages the services of an actuary to compute the liability every other year.

A summary of actuarial assumptions and methods as of the last measurement date is as follows:

Measurement date	January 1, 2005
Actuarial cost method	Projected unit credit method
Actuarial assumptions	Mortality - 1994 GAR Discount rate - 5.5% Expected return on assets - 5.5% Retirement will occur between ages 55 and 65 Medical trend ultimate - 4.5%

	<u>2005</u>	<u>2004</u>
Actuarial valuation:		
Net periodic postretirement benefit cost:		
Service cost	\$ 70,415	\$ 56,358
Interest cost	83,673	68,177
Amortization	7,965	-
Expected return	(65,540)	(66,621)
Expected benefit payments	(7,035)	(6,877)
	<u>\$ 89,478</u>	\$ 51,037
	<u>2005</u>	<u>2004</u>
Accumulated postretirement benefit obligations:		
Benefit obligation, January 1, 2005:	\$1,239,665	\$1,122,007
Service cost	70,415	56,358
Interest cost	83,673	68,177
Amortization	7,965	-
Benefits paid	(7,035)	(6,877)
Benefit obligation, December 31, 2005	\$1,394,683	\$1,239,665

#### NOTE 8. MEDICARE REPLACEMENT RESERVE TRUST (CONTINUED)

The following changes in actuarial assumptions were recognized above:

The discount rate was lowered from 6.50% to 5.50%.The health care cost ultimate trend rate assumption was changed from 5.0% being reached in 2008 to 4.5% being reached in 2009.The mortality rate table was changed from 1983 GAM to 1994 GAR.

The accrued Medicare replacement funding liability at December 31, 2005 and 2004 represents:

	<u>2005</u>	<u>2004</u>
Actuarially determined benefit obligation at January 1	\$ 1,239,665	\$ 1,122,007
Benefit expense for the year end	155,018	117,658
Estimated benefit obligation at December 31	<u>\$ 1,394,683</u>	<u>\$ 1,239,665</u>

The Commission maintains a separate trust for the Medicare replacement reserve. The trust fund assets are included in the Commission's investments (see Note 5). The trust fund assets at fair value for the years ended December 31, 2005 and 2004 are as follows:

	<u>2005</u>	<u>2004</u>
U.S. Treasury notes and bills	\$ 1,287,614	\$ 754,590
Money market account	6,397	440,560
Accrued interest receivable	5,922	6,894
	\$ 1,299,933	<u>\$ 1,202,044</u>

The liability will increase or decrease in future years due to changes in eligible employees, benefits paid, and possible changes in assumptions based on experience factors and applicable discount rates.

The effect of a 1% increase in health care cost trend assumption would be an increase of \$27,623 on total service cost and interest cost components.

#### NOTE 9. EMPLOYEE BENEFIT PLANS

The Commission maintains a defined contribution retirement plan and trust for the benefit of all eligible employees. Based on the decision of the Social Security Administration discussed in Note 8, the Commission enhanced employees' retirement benefits. Employee contributions are not permitted under the plan's provisions. The Commission contributes 18% of compensation for eligible employees, which totaled \$1,148,472 in 2005 and \$1,129,707 in 2004. The Commission also pays the plan's administrative expenses, which totaled \$82,360 in 2005 and \$88,538 in 2004.

The Commission also maintains a Section 357 savings plan which is entirely funded by voluntary pre-tax employee contributions. The Commission paid the savings plan's administrative expenses, which totaled \$3,050 in 2005 and \$2,650 in 2004.

#### NOTE 10. LITIGATION

Various complaints and actions have been filed against the Commission. At December 31, 2005, the Commission believes that pending matters do not present any serious prospect of negative financial consequences.